

# MUTTON MONTHLY REPORT



Issue: 2024/05

This report provides price trends in the South African livestock market. It provides average monthly producer prices (R/kg) of mutton and feeder lambs excluding value added tax.

Table 1: Mutton - Average monthly producer selling prices (excluding VAT) in R/kg.

Month	A2/3 (R/kg)	B2/3 (R/kg)	C2/3 (R/kg)	Storage Lamb (R/kg)
May-24	83,59	52,90	55,04	40,07
Apr-24	82,42	54,99	54,09	37,48
May-23	83,05	58,78	55,04	41,64
Δ m/m	1,4%	-3,8%	1,7%	6,9%
Δ y/y	0,6%	-10,0%	0,0%	-3,8%

During the reporting period, May 2024, average local prices for mutton increased (except for Class B) from prices recorded in April 2024. When comparing year on year prices, there is a decrease in local prices for mutton in May 2024 compared to the same period last year.

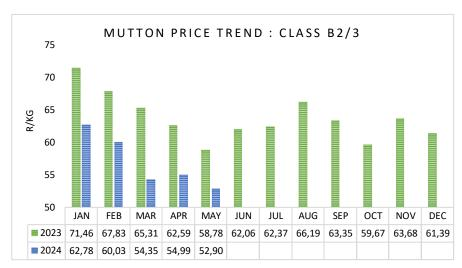


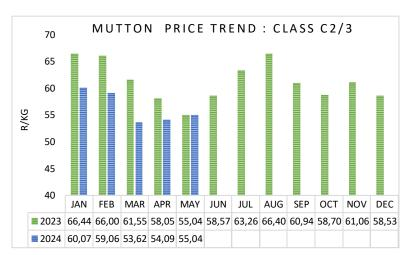
### Class A2/3 Price trend

- o In May 2024, the average price for Class A Mutton was R83,59 per kg which is 1,4% higher than in April 2024.
- Year on year average prices for Class A increased by 0,6% in May 2024 compared to April 2023.

# Class B2/3 Price trend

- In May 2024, the average price for mutton Class B was R52,90 per kg, which is 3,8% lower than in April 2024.
- Year on year average prices for Class B are showing a decrease of 10% between April 2023 and May 2024.





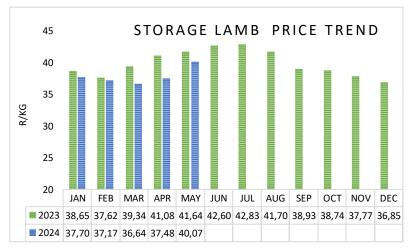
## Class C2 / 3 Price trend

o During May 2024, average price for Class C was R55,04 per kg, which is a 1,7% price increase when compared to April 2024.

 Year on year Class C prices did not change in May 2024 compared when to April 2023.

### **Storage Lamb Price trend**

- In May 2024, average price for Storage Lamb was R40,07 per kg, which is 6,9% higher than in April 2024.
- Year on year average prices in May
  2024 were 3,8 % lower than last year during the same period.



For more information, contact:

The Western Cape Department of Agriculture Programme:

Agricultural Economic Services Division: Marketing and Agribusiness

Tel: 021 808 5211

E-mail: Sindisiwe.Dhlamini@westerncape.gov.za

#### Disclaimer:

The Western Cape Department of Agriculture prepared this data/information as accurately as possible. The views expressed in this document are those of the Department of Agriculture regarding market information pertaining to the livestock industry, unless otherwise stated. Anyone who uses this information does so at his/her own risk. This organization or the author(s) therefore accepts no liability for losses incurred resulting from the use of this information.