

# POULTRY MONTHLY REPORT



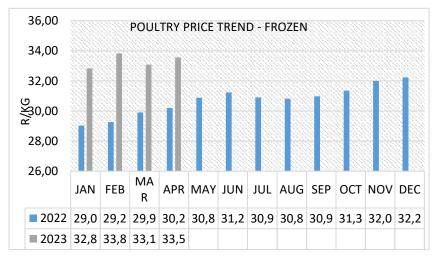
## Issue: 2023/04

This report provides price trends in the South African livestock market. It provides average monthly producer selling prices (R/kg) of poultry excluding value added tax.

Month	Frozen (R/kg)	Fresh (R/kg)	IQF (R/kg)
Apr-23	33,57	34,07	32,37
Mar-23	33,08	33,81	32,19
Apr-22	30,21	31,20	28,41
Δm/m	1%	0,7%	0,5%
Δ γ/γ	11%	9%	14%

Table 1: Poultry - Average monthly producer selling prices (excluding VAT) in R/kg

During the reporting period, April 2023, average local poultry prices increased from prices recorded in March 2023. When comparing year-year prices, there is an increase in local poultry prices in April 2023 compared to the same period last year.



### Frozen poultry price trend

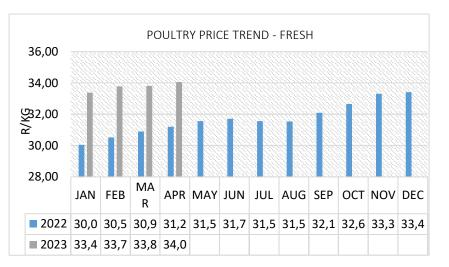
In April 2023, average price for
Frozen poultry was R33, 57 per kg,
which is 1% higher than in March 2023.

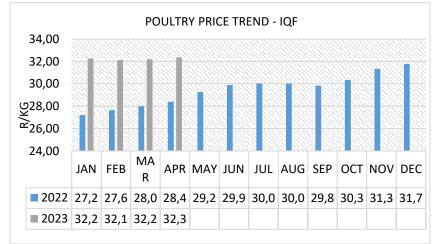
Year on year average prices for
Frozen poultry increased by 11 %
in April 2023 compared to April 2022.

#### Fresh poultry price trend

 In April 2023, the average price for Fresh poultry was R34, 07 per kg, which is 0, 7 % higher than in March 2023.

Year on year average prices for
Fresh poultry are showing an
increase of 9 % between April 2022
and April 2023.





#### **IQF** poultry price trend

• During April 2023, average price for IQF poultry was R32, 37 per kg, which is a 0, 5 % price increase from March 2023.

 Year on year IQF poultry showed 14 % average price increase compared to same period last year.

For more information, contact: The Western Cape Department of Agriculture Programme: Agricultural Economic Services Division: Marketing and Agribusiness Tel: 021 808 5211 E-mail: <u>Sindisiwe.Dhlamini@westerncape.gov.za</u>

#### Disclaimer:

The Western Cape Department of Agriculture prepared this data/information as accurately as possible. The views expressed in this document are those of the Department of Agriculture with regard to market information pertaining to the livestock industry, unless otherwise stated. Anyone who uses this information does so at his/her own risk. This organization or the author(s) therefore accepts no liability for losses incurred resulting from the use of this information.

www.westerncape.gov.za